GRIDUIEW®

Specimen Imaging and Transport Container

Model 240



IMPROVES WORKFLOW FOR BREAST BIOPSY SPECIMEN HANDLING

GRID-VIEW[®] was developed specifically to address inadequacies in the post operative handling of surgical breast biopsy specimens and multiple core biopsy specimens.

It's unique design and radio-opaque grid provide an efficient system for imaging, transporting and identifying breast biopsies. The clamshell design, for example, was chosen to accommodate larger specimens without compromising performance or convenience. GRID-VIEW[®] will contain specimen fluids.

GRID-VIEW[®] are available in three grid patterns and can be purchased as a carton of 12 units, or as a case of 12 cartons (144 units).

Benefits

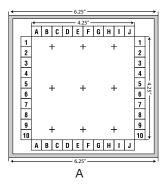
- Reduces surgery time through improved imaging turnaround
- Improves communication between surgery, radiology and pathology
- Eliminates physical handling of specimens in radiology
- · Eliminates the need for needles or wires
- Reduces risk of exposure to blood-borne pathogens

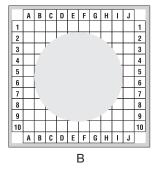
US PATENT # 5383472

900 Asbury Ave • Norfolk, Virginia 23513 • USA Tel: 800.617.1177 • 757.855.2765 • Fax: 757.857.0523 *WWW.CIRSINC.COM*



SPECIMEN IMAGING AND TRANSPORT CONTAINER





	A	В	C	D	E	F	G	н	Т	J	
1											1
2											2
3											3
4											4
5											5
6											6
7											7
8											8
9											9
10											10
	A	В	C	D	E	F	G	н	I	J	

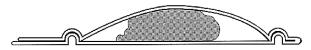
С

Grid-View can now be purchased in cartons of 12 units or a case quantity of 12 cartons. (144 units) When Ordering specify CIRS Part Number (i.e. 240A for Carton of 12 units Grid-View "A")

SPECIFICATIONS

DIMENCIONO	16 cm x 10.8 cm x 10.8 cm					
DIMENSIONS:	(6.25" x 4.25" x 4.25")					
PHANTOM WEIGHT:	0.5 lbs. (0.18 kg)					
MATERIALS:	Transparent Plastic					

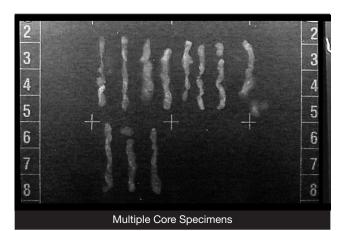
MODEL NO.	DESCRIPTION
240A	Carton of 12 Grid-View "A" Containers
240B	Carton of 12 Grid-View "B" Containers
240C	Carton of 12 Grid-View "C" Containers
242A	Case of 144 Grid-View "A" Containers (12 Cartons)
242B	Case of 144 Grid-View "B" Containers (12 Cartons)
242C	Case of 144 Grid-View "C" Containers (12 Cartons)

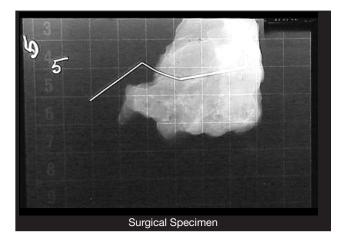


Clam shell design compresses larger specimens for improved image contrast and contains specimen fluids.

EXAMPLE:

- 1. Biopsy Tissue is placed in GRID-VIEW® container.
- 2. GRID-VIEW $^{\scriptscriptstyle (\!\!\!\!)}$ container is delivered to Radiology for confirmation image.
- 3. GRID-VIEW[®] container with biopsy is delivered undisturbed to pathology with the X-ray image.
- 4. Specimen is compared with x- ray image by pathologist for isolation of suspect tissue or calcifications.







Computerized Imaging Reference Systems, Inc. has been certified by UL DQS Inc. to **(ISO) 13485:2016**. Certificate Registration No.10000905-MP2016.