

## Sun**SCAN™3D**

The Next-Generation Cylindrical Water Scanning System



## Faster, Easier, Hyper-SUN NUCLEAR Accurate

TO**SETUP**™

00

#### Simplified Beam Scanning from your Trusted, End-to-End Quality Management Provider

Sun**SCAN<sup>™</sup>3D** 

Commissioning and beam scanning are fundamental to building a strong radiation therapy program. That's why we significantly enhanced our pioneering cylindrical tank design for greater clinical confidence and workflow efficiency.

Made for every clinical user, SunSCAN<sup>™</sup> 3D simplifies beam scanning with SRS-class accuracy and user-centered design.

SunSCAN<sup>™</sup> 3D is not available for sale in all markets. CE Mark pending.

#### Cylindrical Design

- Unique Cylindrical Shape removes need for tank shifts, which take time and compromise scanning setup
- **Single Setup** 65 cm scan range allows 40 x 40 cm field scans, even at 100 cm SSD and 40 cm depth
- Consistent Detector Orientation smallest part of the detector always measures the beam edge, minimizing stem and cable effects and water movement

#### 7-Minute AutoSetup<sup>™</sup>

- Automatic setup in a third of the time of other tanks
- Tank is leveled and aligned, with detector positioned at the water surface, in minutes
- True, physical leveling enables the most accurate scans and is achieved through a proven guided workflow

#### Intuitive Software

- New SunDOSE<sup>™</sup> software reduces clicks to complete commissioning, and features favorite and enhanced workflow features
- AutoSetup routine guides users through tank setup with ease

See following pages to learn how SunSCAN 3D enhances SRS accuracy >

#### **Enhanced SRS & SBRT Accuracy**

#### Meeting the Demands

The SunSCAN 3D enables unmatched scanning accuracy, efficiency and reproducibility for departments focused on stereotactic procedures.

- Enhanced electronic resolution
  - Improves Signal to Noise Ratio by as much as a factor of 2
  - Median Filter provides glassy smooth scans while maintaining data integrity
- Hyper accurate scanning
  - 0.1 mm accuracy throughout the tank
  - 0.05 mm reproducibility
  - 0.02 mm resolution
  - Verified using a Coordinate Measuring Machine (CMM)



#### Virtual Reference Detector

Exclusive to the SunSCAN 3D, Pulse Normalization permits accurate scanning without a physical reference detector, simplifying the acquisition of data for small fields.

#### 7-Minute AutoSetup™

Fast, Reproducible Tank Setup



#### Auto Level

Three widely set points quantify tank levelness and repeats measurement to confirm setup.

Using profile measurements, fine adjustments in the X and Y direction align the center of the SunSCAN 3D with the beam center.

SRS-class scanning starts with accurate setup and the SunSCAN 3D's AutoSetup routine levels to within 0.02 degrees and centers the tank within 0.1 mm

Set up your water tank in a third of the time it takes with other tanks. True, physical leveling is achieved through a proven automatic leveling routine, perfected and optimized over 10+ years.

#### A single setup covers all field sizes, eliminating the need for tank shifts.

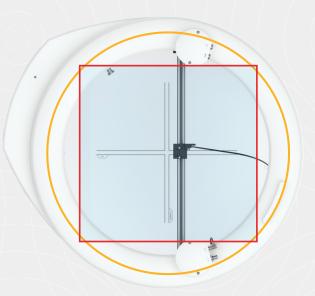
#### **User-Centric Cylindrical Design**

Outside the Box

Square 3D water tanks cannot measure a full 40 x 40 cm field at 30 cm depth and 100 cm SSD unless the user shifts the water tank twice, taking two measurements of two "halves" of the beam at different tank locations. This technique is time intensive and can introduce errors that compromise data quality.

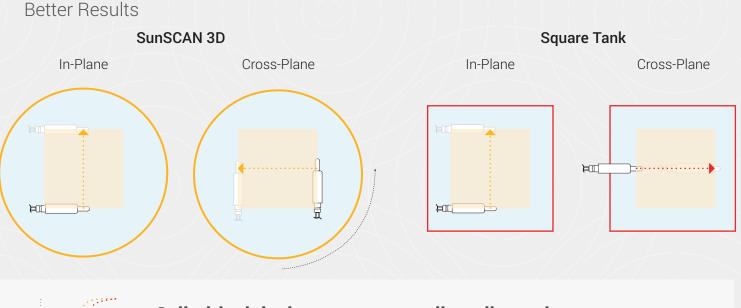
The cylindrical shape of the SunSCAN 3D enables the most efficient scanning ranges.

A 65 cm scan range is possible without a shift, allowing a 40 x 40 cm measurement at 40 cm depth and 100 cm SSD, without the inconvenience and potential errors involved in shifting the water tank. A 65 cm scan range is achieved with the offset detector holder, whereby two scans are merged and no tank shift is needed.



35% increase in scan range inline/crossline

#### **Consistent Detector Orientation**



Cylindrical design ensures smallest dimension sharpest penumbra



#### Auto Center



#### Auto Angle Offset

AutoSetup aligns ring center and angular orientation to the collimator axis.

### of chamber always measures beam edge, for the



#### Control Center with Integrated Electrometer

- Improved Signal to Noise Ratio (SNR) for superior small signal measurements
- Dual bias control, compatible with most detectors
- Enhanced Dynamic Mode automatically adjusts to signal - no need to set gain

**Digital Pendant** 

reservoir

display

Two interchangeable

Easy-to-read backlit

lift and reservoir

Interlock prevents

accidental irradiation

Intuitive controls for tank,

pendants on tank and

#### **TPR Ports**

 Input for available integrated SunSCAN TPR™ kit **Ring Drive** 

• Precise positioning of the diameter drive

to any orientation in the profile plane

Sun**SCAN™3D** 

SUN NUCLEAR

#### **Vertical Drive**

- Precise positioning of the diameter drive to the desired depth in the water tank
- Lead screw design

#### Water Tank

- Cylindrical PMMA acrylic
   design resists deformation
- Less volume than square tanks (~20% less water)

#### Automatic Leveling Platform (ALP)

- Automated leveling to within 0.02 degrees
- Automated tank centering to within 0.1 mm

AUTOSETUP"

00

#### Encoded telemag for precise SSD return

• Ideal for changing detectors or installing cones



• •

- z +

- · +

#### Reservoir

- Redesigned with half the footprint
- Dripless tank connector and self-enclosed hose avoid spills
- Water filter included

## SunScan 1 0 327.1 2 14.59 2 14.59 2 14.59 2 14.59 2 5 3 3 3 3 3 5 5 5

#### **Detector Holders**

• Field and reference holders are included

#### **Diameter Drive**

- Consistent detector orientation provides the sharpest penumbra regardless of scan axis
- 65 cm scanning range
- Lead screw design

#### Dripless water connection

- Simple push/pull attachment
- Complete draining

#### Mini-Lift Table (MLT) Modes

- Storage requires less space for easy storage
- Transport and Measurement straddles the linac couch ring for stability

#### Intuitive SunDOSE<sup>™</sup> Software

Setting up the tank, collecting scan data, and storing and comparing scans is made easy with the SunDOSE Software. An intuitive interface with reduced clicks makes completing commissioning easier than ever.

# 

#### Intuitive Interface

Easily move between tasks with the newly designed menu. A large display of current scans is easy to use, as well as easily optimize the scanning queue in any order.

#### AutoSetup Routine

The AutoSetup routine walks users through setting up their environment, homing the motors, entering detectors used, and leveling tank and water surface to perform beam measurements.

#### Processing

With easy visualization of all processing layers, users can see the processing applied on each scan in the queue, and batch process groups of similar scan types with one click. Roll back processing layers at any time without losing raw data, and easily correct over-processing.

#### **Clean Data**

Enhanced smoothing algorithms preserve data better. Import/export results to Excel as needed.

#### **RayTrace Scanning**

Easily achieve the most accurate small field PDDs for stereotactic treatments using our integrated RayTrace feature that automatically traces the ray of the beam's angle of inclination.

#### **Tank Diagnostics**

The advanced software menu offers options to determine hysteresis, vertical drive swingout, and vertical drive tilt, as well as delivery system diagnostics for collimator jaw symmetry, and gantry sag and tilt.

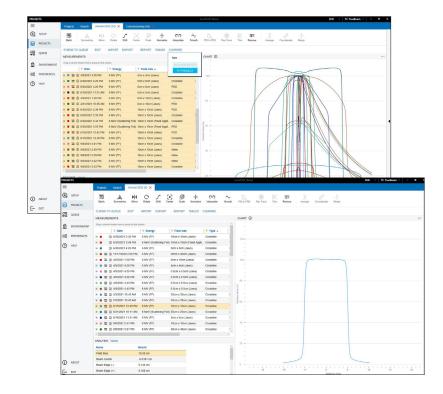
#### **Collect, Store & Compare Scan Data**

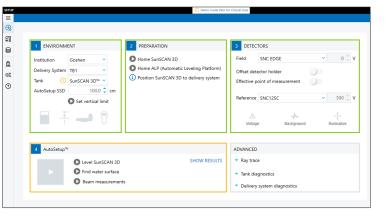
Easily perform tank setup, and collect and store data for the unique needs of your team.

#### 7-Minute AutoSetup

#### Fast & Easy Tank Setup

In minutes, the AutoSetup routine walks users through setting up the environment, homing the motors, entering detectors, and leveling the water surface and tank. An Advanced Software menu features tank diagnostics.





#### **Favorite Features**

#### Work Smarter

Find favorite SNC Dosimetry<sup>™</sup> software features: auto saving of scans, auto-generation of TPS commissioning queues, easy PDD and TPR table generation, TPS exports, one-click annual reports, and electrometer mode for easy output measurements.

#### **Compatibility & Accessories**

Conventional linac, SRS linac or bore-based, SunSCAN 3D works with nearly every type of linac\*. Combine it with your preferred detectors and ion chambers for comprehensive dosimetry.





SNC125c<sup>™</sup>

Reference Class Dosimetry

 Sensitivity of a 0.125cm<sup>3</sup> penumbra closer to a microchamber

SNC600c™

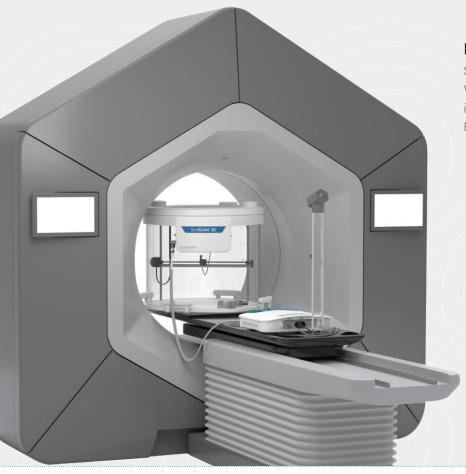
- Reference Class DosimetryCompatible with most existing slab
- phantoms and detector holders



SNC350p<sup>™</sup> Electron Reference Dosimetry

Conforms to design principles
 stated by Dr. M. Roos

\*Verify compatibility of the SunSCAN 3D with delivery system before use.



#### **Bore-Based Linac Compatibility**

SunSCAN 3D supports beam model verification of Varian Medical Systems® Halcyon™ Systems, including Halcyon-specific scan support and enhanced FFF analysis parameters.

Varian Medical Systems<sup>®</sup> is a registered trademark, and Varian<sup>™</sup>, Halcyon<sup>™</sup> and Ethos<sup>™</sup> are trademarks, of Varian Medical Systems, Inc. Sun Nuclear Corporation is not affiliated with or sponsored by Varian Medical Systems, Inc.



#### EDGE Detector<sup>™</sup>

Ultimate Small Field Detector for Precision 3D Dosimetry



**Precision Detector Holder** Fine-Tune Detector Positioning for Highly Accurate Scans

## **Compatible Accessories**





#### **Features and Specifications**

#### Scanning

Vertical (mm):	400.0
Diameter (mm):	650.0
Ring (degrees):	360.0
Motors:	Encoded stepper/servo
Scanning Modes:	Continuous and step
Scanning Speed Range (mm/sec):	Variable up to 20
Scanning Accuracy (mm):	0.1 throughout the 3D volume
Repeatability (mm):	0.05
Position Resolution (mm):	0.02

#### Water Tank

Thickness Wall / Bottom (mm):	13 / 19
Height (mm):	916
Width (mm):	736
Diameter Inner (mm):	676
Water Capacity (L):	172
Weight Empty / Full (kg):	59 / 194
Linac Pulse Count:	Included with threshold detection

#### Software

Tank Centering:	Automatic
Leveling:	Automatic
Surface Detection:	Automatic
TPS Export:	Included

#### **TPR/TMR Measurement**

TPR Measurement Fill/Drain (min): < 5

#### Electrometer

Warm up Time (min):	< 1.0
Charge:	10pC to no upper limit
Current:	10pA - 7.2nA
Leakage (pA):	+/- 0.12
Voltage (V):	Adjustable, -400 to +400

#### Computer Hardware/Software Requirements

2.4GHz; 2 cores
4GB
4GB
Windows 10 Pro 64 bit; check with representative for SQL Server or SQL Server Express requirements
2.0
64MB

#### Mini-Lift Table (MLT)

1200
700
0.1
1678.0 x 742.0 x 921.0
1003.0 x 832.0 x 761.0
796.0 x 745.0 x 133.0
29
81 (Does not include leveling platform)



#### SunSCAN Reservoir

Max Fill / Drain Speed (min):	7 / 7
Dimensions L/W/H (mm):	554.0 x 783.0 x 1298.0
Weight (Full / Empty, kg):	261.0 / 83.0
Capacity (L):	186.0

#### Compatibility

FFF:	Yes
Stereotactic:	Yes
Applicable TPS Systems:	Yes
Varian Medical Systems® Halcyon <sup>®</sup> or Ethos <sup>®</sup> Systems	Yes with Kit



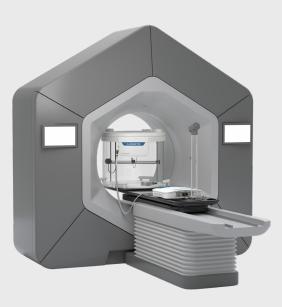




## $\mathbf{\bullet}$

"With SunSCAN 3D, in form and function, it's clear Sun Nuclear put thought into every detail to help medical physics teams work smartly. It's easy to set up, fill and drain. Plus, it's light and compact for moving and storing. Above all, it offers high accuracy for confidence in your commissioning and annuals."

Kayhan Mohajeri, M.S., DABR, Medical Physicist







#### Sun Nuclear Headquarters (US)

Phone +1 (321) 259-6862

Address 3275 Suntree Blvd, Melbourne, FL 32940

#### Sun Nuclear GmbH

Phone +49 6102-50495-00

#### Address Gutenbergring 67 A 22848 Norderstedt, Germany

Sun Nuclear Wisconsin (US)

Phone +1 (800) 426-6391

Address 7600 Discovery Drive, Middleton, WI 53562

#### SunServices™ Center - EMEA

Phone +31 20 399 90 41

#### ....

Address Verlengde Poolseweg 36 4818 CL Breda, The Netherlands

### SUN NUCLEAR

©2024 Mirion Technologies, Inc. or its affiliates. All rights reserved. Sun Nuclear, the Sun Nuclear logo, and other trade names of Sun Nuclear products listed herein are registered trademarks or trademarks of Mirion Technologies, Inc. or its affiliates in the United States and other countries. Third party trademarks mentioned are the property of their respective owners. All Rights Reserved. All data used is best available at time of publication. Data is subject to change without notice.

Sun Nuclear

Virginia (US)

+1 (757) 855-2765

900 Asbury Ave

Norfolk, VA 23513

Phone